





Athens International Airport – Key Highlights

Financial Performance

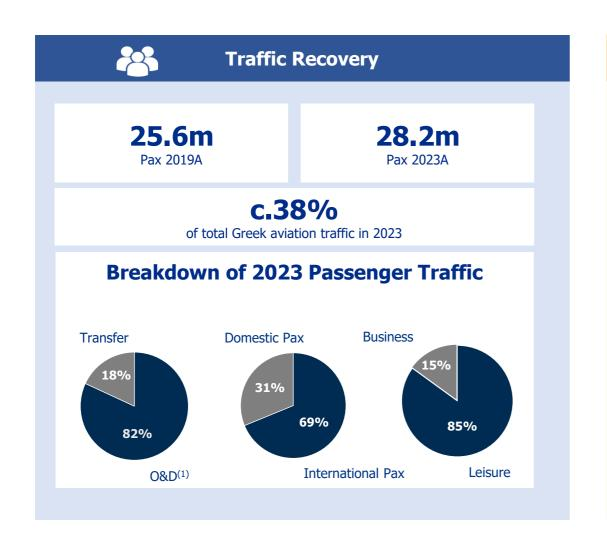
Strategy & ESG

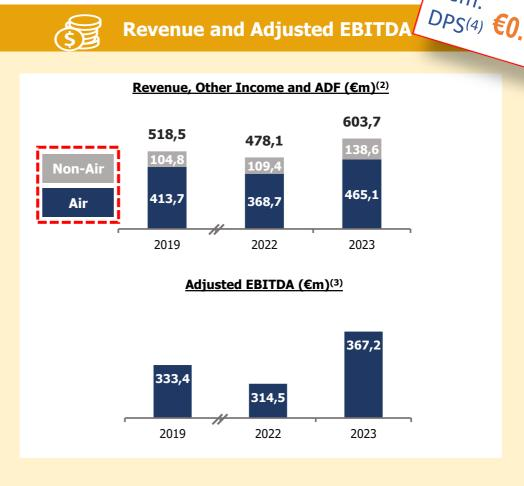
Outlook

Q&A

Key Highlights







⁽¹⁾ O&D: Origin & destination passengers.

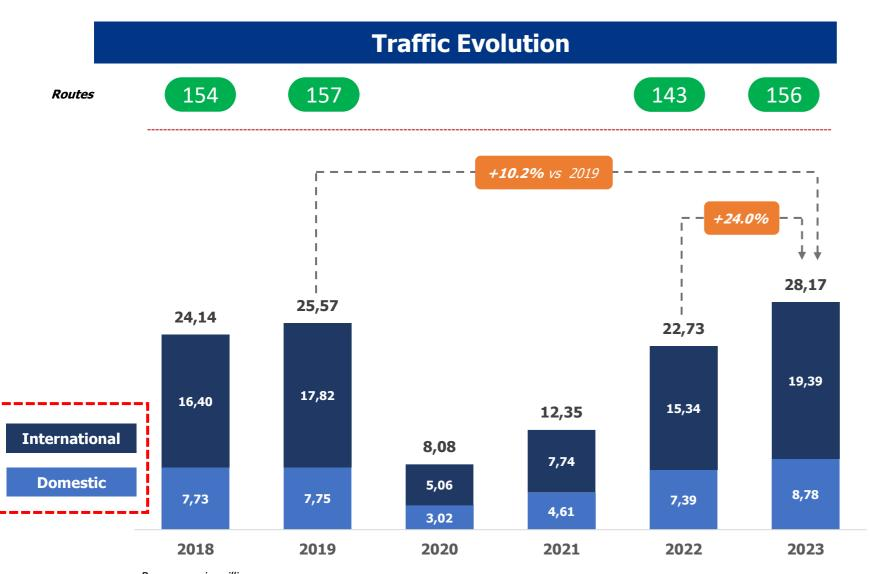
⁽²⁾ Revenue from contracts with customers. ADF subsidy for borrowing cost of €11.8m in 2019 and €1.3m in 2022.

³⁾ Including €11.8m (2019) and €1.3m (2022) ADF subsidy for borrowing costs, Grant of Rights fee of €15m for 2019 , 2022 and 2023 and excluding Covid compensation of 20.0m in 2023.

f) For FY 2023, the Company has already distributed interim dividend amounting €130 million or 0.433 per share to shareholders existing prior IPO







∠ Rapid Traffic Recovery from Covid

- ✓ International: **+8.8%** vs 2019
- $\sqrt{\text{Domestic:}} + 13.3\% \text{ vs } 2019$

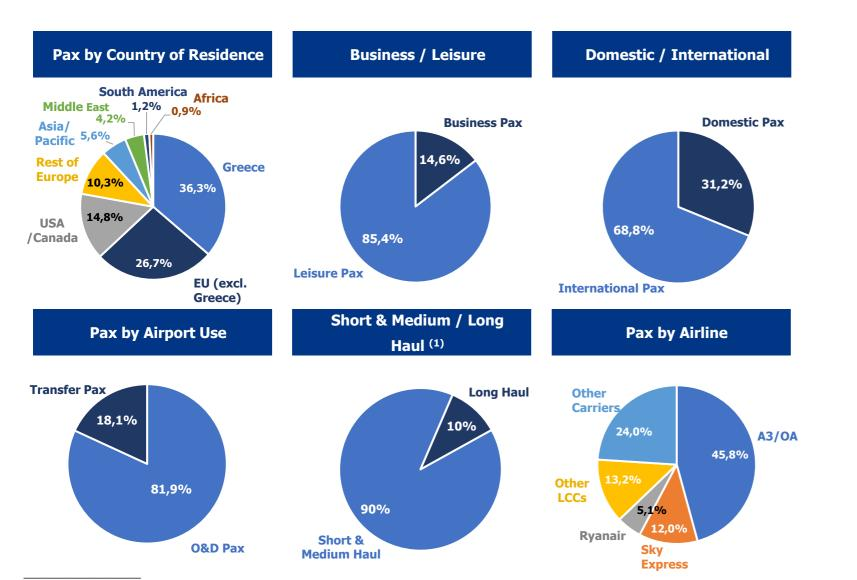
Routes Closer to Pre-Covid Levels

- ✓ Connected in 2023 to 156 Destination-cities (123 international) in 57 Countries operated by a Total of 66 Carriers
- ✓ Total number of routes nearly back to pre-covid levels (with Russian & Ukrainian markets non-operational)
- √ 18 new routes added in 2023

Passengers in million

Well diversified Traffic Mix





Diverse Mix of Low Cost, Hybrid and Full Services Airlines

Robust passenger base primarily from **Greece and Europe**

International passengers accounting for almost 70% of the airport's passengers

Traffic skewed towards resilient leisure traffic

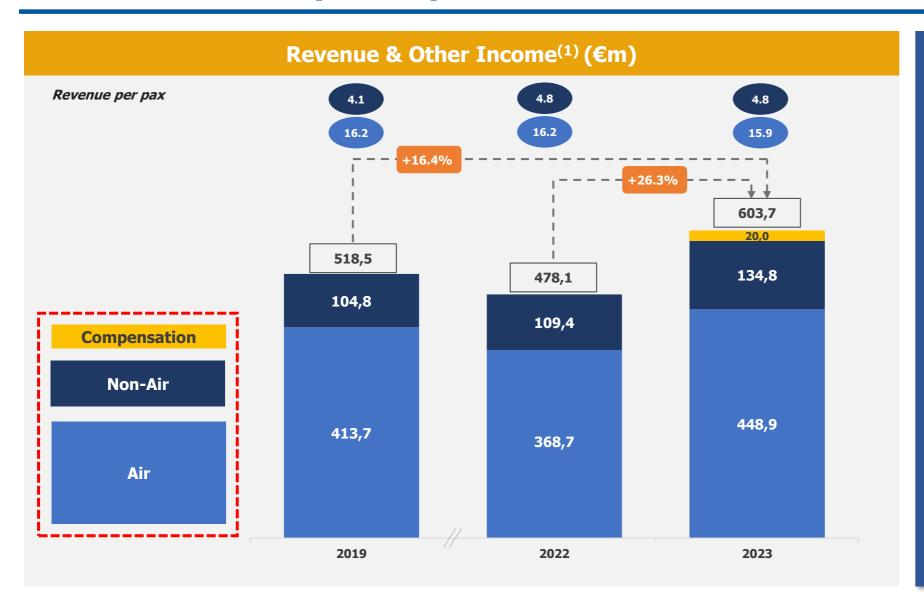
Dominant share of **O&D** (Origin & Destination) passengers

Note: Based on 2023 data.



Air Activities' growth mirrored traffic, while non-air activities demonstrated superior performance vs 2019

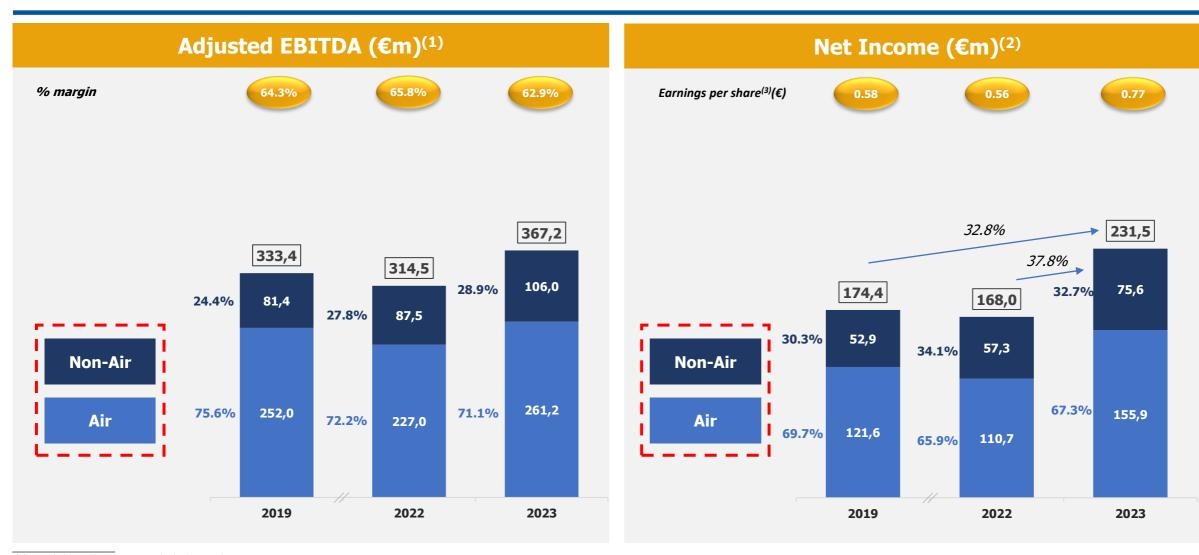




- Air and Non-Air Revenues increased by 21.7%⁽¹⁾ and 23.2% vs 2022 respectively...
- ...with **traffic the key driver**
- Air Activities Revenue in 2023 of €448.9m remains 77% of total revenues ...
- ...per passenger revenue at €15.9
- Non-Air Activities Revenue 2023 amounted to €134.8m...
- ...per passenger revenue at €4.8 reflecting 17% growth above traffic vs 2019

AIA enjoys high profitability margins





⁽¹⁾ Exclude Covid compensation for both air and non-air revenue in 2023.

⁽²⁾ Include Covid compensation for both air and non-air revenue in 2023.

⁽³⁾ Pro-forma for 300,000,000 shares



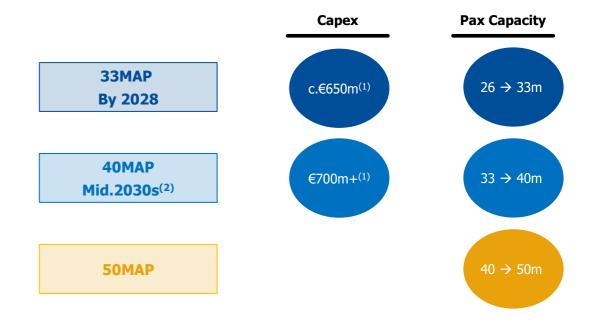
Multiple Levers to Enable Long-Term Growth



Modest Air Activities Growth Anticipated from Carriers and Market

- Home carriers' expansion & development plans
- Closely monitoring dynamics of new / emerging markets
- Maintain competitive pricing policy
- Opportunity to Increase Non-Air Activities Revenue
 - Expansion of retail space (>60%)
 - Construction of a multi-storey car park

- A 3-Phase Master Plan Already Approved by the Regulator Underpins AIA's Growth Ambitions
 - Master Plan approved by HCAA; additional required approvals streamlined
 - Relatively straightforward project as no need for new runways or new land expropriation
 - Athens International Airport believes that financing can be obtained from banks at competitive rates
 - Design process of first phase up to 33m PAX is under way



10

⁽¹⁾ Company estimates based on business plan using 2022 prices.

Best-in-Class ESG Practices with Leading Environmental Performance



Environment Low Carbon Frontrunner – Athens International Airport's Route 2025 Roadmap European Airports' Net Zero Commitments



- CO₂ emissions reduced by 60% since 2005 and 45% of electricity needs provided by clean energy
- Carbon neutral since 2016, currently accredited as most ambitious level of ACA (Level 4+ "Transition")
- >70% recycling rate across the airport
- Key initiatives to decarbonize include the PV park construction, fleet revamp with electric vehicles where possible and ongoing heat pump feasibility study
- Athens International Airport announced in 2019 its official commitment to achieve
 Net Zero for its Scope 1 & 2 emissions through its 2025 Roadmap
- On track with Route 2025 for commitment to 100% net-zero carbon for electricity needs through on-site green PV production



⁽¹⁾ Paris-Orly and Paris-Le Bourget airports.

⁽²⁾ Paris-Charles de Gaulle Airport.

^{(3) 14} airports in Greece including Thessaloniki.



Outlook



- **→** Strong early 2024 traffic performance
- → Implementation of 33MAP is a key priority; ongoing operational measures and capacity optimisation projects
- Preparation underway to finance 33MAP and other mid-term maintenance and capacity optimization needs
- Exploit optimisation potential through new concepts in retail concessions and real estate development
- Deploy additional resources to accommodate the high traffic levels ensuring quality of service
- → Maintain high efficiency and healthy profitability margins (adj. EBITDA >60%)
- → Commencement of construction 35.5MW and 82MWh ESS towards Net Zero target for Scope 1 and 2 emissions by 2025 ("Route 2025" Roadmap)



